



KUBOTA COMPACT EXCAVATOR



KX71-3 SUPER SERIES

Built rugged, responsive and reliable to handle your toughest excavator jobs



Tackle groundbreaking tasks with the excavator that's engineered solid to give you the deepest digging depth and highest power in its class. The Kubota KX71-3 Super Series – the right choice.

KUBOTA Surgeries

When outstanding maneuverability, operational performance, operator comfort, ease of servicing, durability and reliability are the deciding factors, the KX71-3S compact excavator is the answer. Packed with a host of features that deliver efficient and reliable performance, the advantage is yours when you're taking care of business with the KX71-3S excavator. The Kubota KX71-3S – it's stronger to make your professional excavating jobs easier.

Clean-running Kubota Engine

Powerful and dependable, the KX71-3S's diesel engine delivers superior horsepower and performance. It offers low noise and vibration levels, exceptional fuel efficiency, and complies with the EPA's 2013 Tier IV emissions regulations.



Comfort that keeps you working at peak efficiency.

Spacious operating area with deluxe suspension seat

More spacious than standard tail-swing excavators, the KX71-3S's comfortable operating area helps reduce operator fatigue. The high-back deluxe suspension seat is equipped with wrist rests. Moreover, the height and spring firmness are adjustable, ensuring optimum comfort for every operator.

Convenient Two-pattern Selection System (TPSS)

Complies with Tier IV

Change between ISO and SAE operating patterns with a quick flip of the TPSS switch, without tools or leaving your seat.



User-friendly operation

Simple forefinger operation
Used for some special applications that
require continuous oil flow, such as a brush
cutter. The on/off button controlled by the
forefinger reduces operator fatigue.

- 2. Short stroke operating levers The operating levers require less effort and shorter movements, ensuring improved control, responsiveness and comfort, and reduced operator fatigue. Only a flick of the wrist is needed for smooth excavator operation.
- Proportional flow auxiliary switch
 A convenient bi-directional switch
 enables easy operation of hydraulic thumbs
 and other hydraulic attachments such as
 augers and breakers.

4. 2-speed travel switch

The 2-speed travel switch is mounted on the dozer lever for easy operation and control, and advanced, user-friendly travel speed changes.

5. Wrist rests

Adjust the custom wrist rests to your favorite position, or just move them aside. Either way, they help reduce arm movement and operator fatigue for increased job efficiency.




Friendly features & creature comforts – experience these and more with the KX71-35.

×

 Λk

Ø

KUBOTA



KUBOTA

Strong bucket breakout

Even when heavily loaded, the KX71-3S won't slow down, thanks to its powerful breakout force. With the dedicated or quick coupler bucket, the bucket breakout force is more than enough for even the toughest excavating jobs.



Adjustable maximum oil flow control for auxiliary port

The digital instrument panel lets you control the oil flow according to your needs or the attachment in use. It eliminates the hassle of using tools to change settings manually, so you don't have to leave the cabin. When using a tilt bucket, you can

slow the flow to get just the right control to gently shape a swale. Alternatively, for a brush cutter, direct the oil flow to one side of the excavator arm. The system will even store your settings for the next time you need it, saving time and quickly regulating the flow requirements. Adjustable oil flow enhances performance and saves fuel.



Superior weight and stability

The KX71-3S's operating weight of 6,305 lbs. (2,860 kg) will make you think you are in an excavator one class larger. By widening the tumbler distance and track shoes to 5'1" and 12" respectively, stability is improved and ground pressure reduced. The overall width still allows the excavator to access narrow openings.

Variable displacement pumps

With variable displacement pumps, both the oil flow and pressure are adjusted according to the workload. The pumps even reduce the required engine horsepower for greater fuel economy, and minimized vibration and noise.

Strong traction force

To drive you through those softer ground conditions and keep you working, traction force has been increased by almost 30% over previous models.

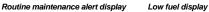
Auxiliary hydraulic oil flow

A hydraulic oil flow rate of 13.4 gpm enables the KX71-3S to easily operate a variety of hydraulic attachments, like hydraulic hammers and augers. And a wider selection of attachments means a wider variety of jobs you can accomplish.

Digital panel

A digital panel and the Kubota Intelligent Control System (KICS) help reduce excavator downtime and repair fees by providing accurate and timely diagnostic readings and routine maintenance alerts. The panel not only lets you know when fuel is running low, but warns you during refueling when the tank is nearly full.









The factory-installed thumb bracket and relief valve significantly reduce the time needed to mount the optional hydraulic thumb.

Extraordinary stability and lifting capacity

Innovative counter balancing technology provides superior excavator stability. Long tumbler distance, a lower center of gravity and Double Flanged Lower Track Rollers combine to deliver safe and effective performance when working to the side or with hydraulic attachments, or lifting heavy objects.

Rear corner protectors

Two heavy-duty protectors—one on each rear corner protect the engine hood and side covers from damage when working in tight spaces.

Easy maintenance and improved durability – the keys to increased user confidence and the KX71-35's overall superior performance.

ROPS/OPG (TOP Guard, Level I) canopy and cab

The ROPS/OPG (TOP Guard, Level I) canopy and cab provide complete protection from accidental rollovers and falling objects. Both the ROPS and the OPG (TOP Guard, Level I) meet the applicable, ISO, SAE, and OSHA standards to ensure an extra level of safety and security on the job.

Two-piece hose design

The two-piece hose connections for the dozer and boom cylinder hoses simplify hose replacement and reduce downtime.

Protected cylinder hoses

The bucket cylinder hoses are located inside the arm. And the boom cylinder hoses are routed under the boom bottom.

Centralized swivel bearing lubrication

Grease ports for the swivel bearing, gear teeth, and swing cylinder pin are conveniently grouped on the front of the house.

Front pin bushings

To maximize durability, we've introduced bushings on all of the pivot points on the front attachment and connecting points on the swing bracket.

Fits in tighter places

The KX71-3S tail swing overhang is only 18", making it easier to avoid obstacles that could result in damage to the machine.

Easy maintenance

The KX71-3S is a breeze to maintain. The side and rear covers open wide and the main components are centrally located, giving you quick and easy access to all vital areas, including the engine, fuel tank, water separator, radiator, coolant reservoir, air filter, control valve and hydraulic tank.

Safety

Safety is designed into every detail of the KX71-3S. An Engine Start Lockout System prevents the engine from starting when the safety levers are lowered. A Safety Lever Lockout System helps prevent unexpected excavator and attachment movement when entering or exiting the machine. An Auto House Parking Brake automatically locks the house in the position it was in when the engine was shut off, eliminating the need for a swing lock pin. It also makes the excavator more compact during transport and more secure when parked on an incline.

Accumulator

The accumulator makes replacing attachments safer and more efficient. Turning the key to the "on" position clears residual

pressure in the auxiliary hydraulic hose. If the engine is accidentally shut off while the front attachment is raised, turning the key to the "on" position allows you to safely lower it.



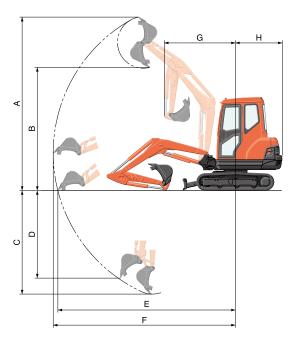
KX71-35 OPTIONS



Cab (with Rubber crawler) / Capopy (with Rubber crawler)

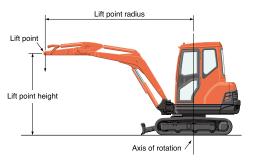
WORKING RANGE

	Model KX71-3S					
A	Max. digging height		ft. in. (mm)	15'5" (4700)		
В	Max. dumping heigh	nt	ft. in. (mm)	10'5" (3180)		
С	Max. digging depth		ft. in. (mm)	9'9'' (2970)		
D	Max. vertical digging	g depth	ft. in. (mm)	6'5'' (1950)		
Е	Max. digging radius	at ground	ft. in. (mm)	16' (4880)		
F	Max. digging radius		ft. in. (mm)	16'4'' (4990)		
G	Min. turning radius	W/o swing	ft. in. (mm)	6'4'' (1940)		
G		With swing	ft. in. (mm)	5'2'' (1580)		
Н	Min. tail turning radi	us	ft. in. (mm)	3'11.6" (1210)		



LIFTING CAPACITY

Cab (with Rubber crawler) / Carlopy (with Rubber crawler)										
LIFT POINT HEIGHT (ft)		LIFTING CAPACITY OVER-FRONT BLADE DOWN unit=1000 lbs			LIFTING CAPACITY OVER-FRONT BLADE UP unit=1000lbs			LIFTING CAPACITY OVER-SIDE unit=1000lbs		
		LIFT POINT RADIUS (ft)		LIFT POINT RADIUS (ft)			LIFT POINT RADIUS (ft)			
(I	11)	8	10	MAX	8	10	MAX	8	10	MAX
	6	1.07/1.10	0.91/0.93	0.83/0.85	1.07/1.10	0.91/0.93	0.83/0.85	1.07/1.10	0.91/0.93	0.80/0.78
	4	1.43/1.47	1.07/1.10	0.90/0.93	1.43/1.47	1.07/1.10	0.90/0.87	1.41/1.38	1.02/1.00	0.78/0.76
	2	1.71/1.76	1.22/1.26	0.98/1.00	1.58/1.54	1.14/1.11	0.88/0.85	1.35/1.31	0.99/0.96	0.76/0.74
GL	0	1.83/1.87	1.30/1.34	1.02/1.04	1.55/1.51	1.12/1.09	0.86/0.84	1.32/1.28	0.96/0.94	0.75/0.73




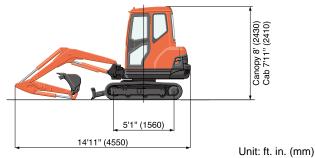
SPECIFICATIONS

Model				KX71-3S		
Type of ROPS /	OPG (TOP Guard, Lev	el I)		Canopy / Cab		
Type of tracks				Rubber		
	Model			V1505-BH		
Fasias	Output (SAE J1995 gross)		HP (kW)/rpm	24.4 (18.2) / 2250		
Engine	Output (SAE J1349 n	et)	HP (kW)/rpm	23.1 (17.2) / 2250		
	Displacement		cu. in. (cc)	91.4 (1498)		
	Overall length		ft. in. (mm)	14'11" (4550)		
Dimensions	Overall height	Canopy / Cab	ft. in. (mm)	8' (2430) / 7'11" (2410)		
Dimensions	Overall width		ft. in. (mm)	4'11" (1500)		
	Min. ground clearance		ft. in. (mm)	11" (285)		
	Pump capacity		GPM (ℓ/min)	8.32 (31.5) Piston x 2 / 4.76 (18.0) Gear x 1		
Hydraulic system	Auxiliary hydraulic flo	w	GPM (ℓ/min)	13.1 (49.5)		
System	Max. breakout force	Bucket / Arm	lbs. (kgf)	6350 (2880) / 3285 (1490)		
	Travel speed	Low / High	mph (km/h)	1.8 (2.8) / 2.9 (4.6)		
	Max.traction force	Low speed	lbs. (kgf)	7081 (3212)		
D :	Tumbler distance		ft. in. (mm)	5'1" (1560)		
Drive system	Crawler length		ft. in. (mm)	6'6" (1990)		
	Shoe width		ft. in. (mm)	12" (300)		
	Ground contact pressure		psi (kgf/cm ²)	3.9 (0.28) / 4.1 (0.29)		
Swing over	Unit swing speed r			9.4		
Swing system	Boom swing angle	Left / Right	deg.	80 / 60		
	Dimensions	Width / Height	ft. in. (mm)	4'11" (1500) / 12" (300)		
Blade	Max. lift above ground		ft. in. (mm)	1'1" (340)		
	Max. drop below ground		ft. in. (mm)	12" (310)		
Hydraulic oil (reservoir/system) gal (ℓ			gal (ℓ)	9.0 (34) / 13.2 (50)		
Fuel reservoir			gal (ℓ)	11.9 (45)		
Operating weigh Including operation	nt tor's weight 175 lbs.	Canopy / Cab	lbs. (kgf)	6305 / 6550 (2860 / 2970)		

The company reserves the right to change the above specifications without notice. This brochure is for descriptive purpose only. Please contact your local Kubota dealer for warranty information. For your safety, Kubota strongly recommends the use of a Rollover Protective structure (ROPS) and seat belt for almost all applications.

DIMENSIONS





©2013 Kubota Corporation

Kupota

KUBOTA TRACTOR CORPORATION

Kubota Tractor Corporation, 3401 Del Amo Boulevard, Torrance CA 90503 Western Division: 1175 S. Guild Ave., Lodi, CA 95240 Tel (209) 334-9910 Central Division: 14855 FAA Boulevard, Fort Worth, TX 76155 Tel (817) 571-0900 Northern Division: 6300 at One Kubota Way, Groveport, OH 43125 Tel (614) 835-1100 Southeast Division: 1025 Northbrook Parkway, Suwanee, GA 30024 Tel (770) 995-8855

