KUBOTA TRACTOR CORPORATION

1000 Kubota Drive, Grapevine, TX 76051 Tel 888-4 KUBOTA

Visit our web site at: KubotaUSA.com

SIDEKICK Microsite at: https://sidekick.kubota.com



©2020 Kubota Corporation

RTV-XG850

SIDEKICK

For Earth, For Life Kubota

Specifications Model name RTV-XG850 Worksite RealTree®* AP Camouflage Black 2-cylinders, 4-cycle, Gas, DOHC 48.3 (36) / 5,750 HP (kW) /rpm Cooling system Liquid 56, 650 Ah, CCA CVT PLUS (CVT with centrifugal clutch) Gear sele Hi-Lo range forward, neutral, reverse mph (km/h) 0-40 (0-64.4) Front differentia endent, Dual cast iron A-arms with adjustable spring preload in. (mm) 9 (229) Front suspension travel Rear suspension Independent with coil over shock in. (mm) 8.5 (216) in. (mm) 9.9 (249) in. (mm) LED (High-Low) with 2 reflectors in. (mm) 2.0 (50.8) 3-point SAE J2194 and OSHA ROPS standards in. (mm) 117 (2,973) *without bumper 119.6 (3,093) *include bumper 63.2 (1,605) 79.5 (2,020) *include_ROPS in. (mm) Dimensions Front tread centers in. (mm) 52 (1,320) Rear tread centers in. (mm) 52 (1,320) in. (mm) 80.5 (2,045) ft. (m) 13.1 (4.0) Weight lbs. (kg) 1,761 (799) *dry Towing capacity lbs. (kg) Flat: 2,000 (907.2) / Slope: 1,550 (703) 1,435 (651) lbs. (kg) Steel Width x Length x Depth in. (mm) 40.5 x 57.5 x 11.4 (1,030 x 1,465 x 290) Volume 15.2 (0.43) cu. F. (m3 Cargo bed load 1,000 (454) / 600 (272) *California model lbs. (kg) Manual Dumping system Power Lift Optional electric hydraulic power lift US gal (L) 8.64 (32.7) 89.8 Sound rating at operator's ear at max rpm db. (A) 25 x 10-12, 6-ply Front and rear ATV HDWS 25 x 10-12, 6-ply 25 x 10-12, 6-ply Front guard Optional Standard front guard Alloy wheel Steering tilt Not available Spray-on bed liner Optional Standard Not available

Durability meets speed

2 YR/1000 HR
WARRANTY

"'Realtree" is a registered trademark of Jordan Outdoor Enterprises, Ltd. The company reserves the right to change the above specifications without notice. The values in "Ground clearance" and "Weight" are those of the machine equipped with the tires in the table above. For off-highway use only.

Kubota Tractor Corporation reserves the right to change the stated specifications without notice. This brochure is for descriptive purposes only and reasonable efforts were used to set forth the contained information; some items shown may be optional and some products shown may not be available at all dealerships. Kubota disclaims all representations and warranties, express or implied, or any liability from the use of this brochure. For complete warranty, safety and product information, consult your local Kubota dealer and the operators manual. Power (HP/KW) and other specifications are based on various standards or recommended practices. For your safety, Kubota strongly recommends the use of a Rollover Protective Structure (ROPS) and seat belt in almost all applications. This brochure is intended for the United States and US territories only. For information regarding Kubota products or services outside these areas, see Kubota Corporation's global web site. Kubota does not provide parts, warranty or services for any Product which is re-sold or retailed in any country other than the country for which the Product(s) were designed or manufactured.





DURACIE IV MEETS SPEED

As part of Kubota's renowned RTV lineup of utility vehicles, the Sidekick is ready for work on the farm, around the ranch and on your favorite hunting grounds. A powerful 48 HP gasoline engine takes work performance and efficiency to all-new levels

by providing unprecedented acceleration and fast travel speed. With this kind of speed and versatility, you'll get more work done in less time, leaving you with plenty of time to relax and take in the view.









GENERAL CHORES

THIS IS WHAT READY FOR ANYTHING LOOKS LIKE

POWER

Built around a responsive and powerful 48 HP gasoline engine, the Sidekick is a multipurpose utility vehicle that's ready for work and hunting expedition. Take on any task or terrain with comfortable, convenient and capable features and a 40 mph transport speed.

PERFORMANCE

Kubota's worry-free CVT Plus (Continuously Variable Transmission) with centrifugal clutch ensures fast response and rugged durability, so you can be ready for anything with an all-terrain utility vehicle that's truly built to perform.

HANDLING

The standard equipment speed-sensitive 45A EPS (Electronic Power Steering) keeps you safe and stable even when traveling at high speeds across uneven ground. Plus, the independent suspension delivers a smooth ride with plenty of clearance.

STYLING

Choose from four distinctive colors—Black, Kubota Orange, Green, and RealTree® AP Camo. Every detail from the bold headlights, the rugged cargo panels, the steering wheel, shift knob and instrument panel are functional and fun. KUBOTA 4WD GASOLINE UTILITY VEHICLE









Power and speed combined with agility and stability, provides best in class acceleration and handling.

Designed for easy handling at any speed, it's always a comfortable drive thanks to the enhanced speed-sensitive EPS (Electronic Power Steering).

Tuned front and rear independent suspension offers a consistently smooth ride with rugged loading performance, while the engine assists braking for greater control and safety during descents. Plus, a selectable full-time 4WD gives you the perfect traction and control on any terrain.



Speed-sensitive EPS

Light at low-speed and firm at high-speed, the Sidekick's speed-sensitive 45A EPS (Electronic Power Steering) offers exceptional steering control, improving not only handling, but also stability. Standard on all models, the EPS ensures outstanding performance even when the cabin/cargo box is heavily loaded or the snowblade is attached. Operating at higher speeds, EPS safeguards against oversteering, increasing stability and control.



Front and rear independent suspension

Even when fully loaded, the Sidekick won't bottom out. Front and rear independent suspension delivers a smooth ride with plenty of clearance. It's designed for the perfect balance of comfort and capable loading performance.



Engine braking

Engine braking—engine-assisted deceleration—gives you dependable control down steep slopes. The Sidekick's one-way sprag and centrifugal clutch provides engine-assisted deceleration, letting you concentrate on steering rather than braking. You'll feel an enhanced sense of control and safety, particularly when traveling downward.



Selectable full-time 4WD

The selectable full-time 4WD system ensures outstanding traveling performance even under heavy loads, providing superior traction—a class-leading 2,000 lbs. of traction*—and excellent control under a wide range of terrain conditions. The 4WD system can easily be turned off when 2WD is sufficient for current driving conditions. (*2,000 lbs. of traction is flat road only. 1,550 lbs. of traction is available on slope.)





Towing capacity

Be confident in the power of your Sidekick. With a class-leading 2,000 lbs. (1,500 lbs. on inclines) towing capacity and standard trailer hitch, it's ready for a wide range of towing jobs, from boats to trailers and so much more.



Carry up to 15.2 cubic feet of cargo

The Sidekick really shines when you've got a big job to do. Its heavy-duty steel cargo box can carry up to 15.2 cubic feet or half a ton (1,000 lbs.) of tools, firewood, gear, supplies, building material—whatever needs to be moved from here to there. Plus, with seriously smooth suspension and extra clearance, the Sidekick won't bottom out. So go ahead, load it up!



Handle Any Terrain

Limited Slip Differential (LSD) provide exceptional handling in all conditions. The Sidekick 4wd system is design to deliver optimum handling in all terrain condition, even fully loaded with cargo or towing 2,000 lbs. on a trailer.



Steel cargo bed tie-down hooks

The Sidekick's cargo box is equipped, inside and out, with heavy-duty steel cargo tie-down hooks to help keep your gear and other cargo secure while traveling across uneven terrain.



Dumping cargo box

Fast and effortless, the Sidekick's cargo box with standard assist damper or optional electric over hydraulic lift makes short work of unloading cargo. Simply lift the cargo box or push the switch to dump and watch as the cargo box rises and your cargo slides out. Now that's easy.

COMFORT AND CONVENIENCE FOR THE LONG HAUL

Wherever you go, the Sidekick will make the journey comfortable and convenient. From the new ergonomic meter panel steering wheel and shift knob, to the bright LED headlights and a ton of convenience utility features, the Sidekick has everything you need to enjoy the trip.





Digital Cluster

The smart new meter panel alerts you to all major vehicle functions with seatbelt and parking brake alarms and overheating and intermediate gear control indicators. The modern white LCD display provides excellent visibility at all times, even under difficult lighting conditions.



Performance enhanced steering wheel and shift knob

Designed to match the Sidekick's bold style, the ergonomic steering wheel and shift knob improve driver experience and overall comfort. The angle of the steering wheel can be adjusted* to fit your posture for easier handling and greater control.

(*Tilt Steering not available on general purpose model)



LED headlights

Let your Sidekick lead the way with cuttingedge LED headlights that offer improved brightness and visibility—and last longer, too! For even greater brightness, a 4-headlight option is available.



Half doors and shoulder guards

Half doors on both sides keep out dirt, brush and other unwanted elements while making it easy to get in and out. Shoulder guards on the ROPS help keep everyone safely inside the vehicle during tight turns.



60:40 Split-bench Seats

The split-bench seat style is ergonomically designed to provide hours of working comfort. Providing the appropriate space for both driver and passenger—now that's



Under-seat storage compartments

Large compartments under the split-bench seats are ideal for storing tools, tie-downs and personal items.



Glove box

A large glove box on the passenger side provides quick and convenient access to personal items and frequently used gear. For safety and security, the glove box is equipped with a cover and a key*.

(*glove box door not available on general purpose



DC outlet

A convenient cup holder keeps your beverage tumbler or device on the go travel mug secure with a convenient and always within DC outlet. reach.

Charge your phone or other electronic

OPTIONAL CABIN AND ACCESSORIES

Build your own custom Sidekick! These optional cabins and accessories will make your RTV experience more comfortable, personal, and memorable.

Poly windshield



Poly flip windshield



Sport roof

Sport roof seal panel kit

Glass windshield



AND

For More optional cab and variety accessories, please see RTV's accessories and attachment brochure or visit our website,

Glass Rear Panel

Poly rear panel

"www.KubotaUSA.com".


FOR MORE TOUGHNESS



Plastic bumper



Rear bumper

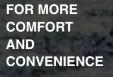




Cargo bed rail



Front work light





LED Headlight

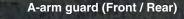


Bush guard



Tail lamp guard







Bed extender



Electric hydraulic bed lift kit (left: dump switch / right: lift cylinder)



Headrest kit



Mud guard (Front / Rear)